- PEDIATRIC QI: Chronic Asthmatic, MD
- PEDIATRIC QI: Pediatric Lymph Node, Bacterial Cervical Lymphadenitis
- PEDIatric QI: Allergic Rhinitis, Adult
- PEDIATRIC QI: Allergic Rhinitis, Pediatric
- PEDIATRIC QI: High Lymph Bacterial Sp, MD
- PEDIATRIC QI: Cold Sore, MD
- PEDIATRIC QI: Flat Foot
- PEDIATRIC QI: High Lymph Bacterial Sp, MD
- PEDIATRIC QI: Tick Bite
- PEDIATRIC QI: Wheezing Bronchitis
- PEDIATRIC QI: Chronic Asthmatic, Adult, MD
- PEDIATRIC QI: Diaphragm Hernia, CHW
- PEDIATRIC QI: Learning Ability, MD
- PEDIATRIC QI: Chronic Pain, MD
- PEDIATRIC QI: Diaper Rash, MD
- PEDIATRIC QI: Left Scoliosis, MD

A Family Survey

All Pages

Page 1: Your Child's Provider

Q1 Customize | Delete/Hide

Who primarily takes care of your child at Carolina Kids?

Answered: 38 Skipped: 0

Dr. Kathleen Kelly, MD
Dr. Kathleen Kelly, MD
Dr. Kathleen Kelly, MD

Answered: 19 Skipped: 0

ANSWER CHOICES	RESPONSES
Yes	94.74%
No	5.26%
Total:	19

Q19 Comments Delete/Hide

In the last 12 months, how often did your provider seem informed and up to date about the care your child got from specialists?

Answered: 19 Skipped: 0

ANSWER CHOICES	RESPONSES
Never	0.00%
Sometimes	5.26%
Usually	5.26%
Always	89.47%
Total:	19

Page 3: Coordination: Child Development

Q20 Comments Delete/Hide

During the last 12 months, did your child receive help from developmental therapists (including speech, occupational, or speech therapists) or from school-based special education teams?

Answered: 19 Skipped: 0

ANSWER CHOICES	RESPONSES
Yes	94.74%
No	5.26%
Total:	19

Q21 Comments Delete/Hide

In the last 12 months, how often did your child's provider seem informed and up to date about the care your child received from developmental therapists or school-based special education teams?

Answered: 18 Skipped: 1

ANSWER CHOICES	RESPONSES
Never	0.00%
Sometimes	5.56%
Usually	16.67%
Always	77.78%
Total:	18

Page 3: Whole Person Care & Self-Management Support

Q22 Comments Delete/Hide

In the last 12 months, did your provider talk about your child's development and/or learning ability?

Answered: 19 Skipped: 0

ANSWER CHOICES	RESPONSES
Yes	94.74%
No	5.26%
Total:	19

Q23 Comments Delete/Hide

In the last 12 months, did your child's provider talk about your child's behavior at your child's age, and ask about any emotional or mood problems?

Answered: 19 Skipped: 0

ANSWER CHOICES	RESPONSES
Yes	94.74%
No	5.26%
Total:	19

Q24 Comments Delete/Hide

In the last 12 months, did your provider discuss your child's physical growth?

Answered: 19 Skipped: 0

ANSWER CHOICES	RESPONSES
Yes	94.74%
No	5.26%
Total:	19

Q25 Comments Delete/Hide

In the last 12 months, did your child's provider talk about how to keep your child safe and prevent injury?

Answered: 19 Skipped: 0

ANSWER CHOICES	RESPONSES
Yes	100.00%
No	0.00%
Total:	19

Q26 Comments Delete/Hide

In the last 12 months, did your child's provider talk about healthy lifestyle, exercise, and nutrition?

Answered: 19 Skipped: 0

ANSWER CHOICES	RESPONSES
Yes	100.00%
No	0.00%
Total:	19

Q27 Comments Delete/Hide

In the last 12 months, did your child's provider talk about how your child's growth is going especially with family members, peers, and others in the community?

Answered: 19 Skipped: 0

ANSWER CHOICES	RESPONSES
Yes	94.74%
No	5.26%
Total:	19

Q28 Comments Delete/Hide

In the last 12 months, did your child's provider talk about how to effectively use and limit "screen time" including TV, computers, tablets, smart phones, and social media?

Answered: 19 Skipped: 0

ANSWER CHOICES	RESPONSES
Yes	94.74%
No	5.26%
Total:	19

Q29 Comments Delete/Hide

In the last 12 months, did your child's provider talk about specific goals for your child's health?

Answered: 19 Skipped: 0

ANSWER CHOICES	RESPONSES
Yes	73.68%
No	26.32%
Total:	19

Q30 Comments Delete/Hide

In the last 12 months, did your child's provider talk about medicines and supplements your child is taking?

Answered: 19 Skipped: 0

ANSWER CHOICES	RESPONSES
Yes	94.74%
No	5.26%
No, but I do not take medicines or supplements in the last 12 months.	0.00%
Total:	19

Page 7: About Your Child and You

Q31 Comments Delete/Hide

In general, how would you rate your child's overall health?

Answered: 19 Skipped: 0

ANSWER CHOICES	RESPONSES
Excellent	35.29%
Very good	41.18%
Good	17.65%
Fair	5.88%
Poor	0.00%
Total:	17

Q32 Comments Delete/Hide

In general, how would you rate your child's overall mental or emotional health?

Answered: 19 Skipped: 0

ANSWER CHOICES	RESPONSES
Excellent	35.29%
Very good	35.29%
Good	23.53%
Fair	5.88%
Poor	0.00%
Total:	17

Q33 Comments Delete/Hide

What is your child's age?

Answered: 19 Skipped: 0

ANSWER CHOICES	RESPONSES
Less than 1 year	36.84%
1 to 2 years	31.58%
3 to 4 years	26.32%
5 to 6 years	5.26%
Older than 6 years	0.00%
Total:	19

Q34 Comments Delete/Hide

Is your child male or female?

Answered: 19 Skipped: 0

ANSWER CHOICES	RESPONSES
Male	52.63%
Female	47.37%
Total:	19

Q35 Comments Delete/Hide

Is your child of Hispanic or Latino origin or descent?

Answered: 17 Skipped: 2

ANSWER CHOICES	RESPONSES
Yes	94.12%
No	5.88%
I prefer not to answer this question	0.00%
Total:	17

Q36 Comments Delete/Hide

What is your child's race? Mark one or more.

Answered: 19 Skipped: 0

ANSWER CHOICES	RESPONSES
African American	15.79%
Asian	0.00%
Native Hawaiian or Pacific Islander	0.00%
American Indian or Alaska Native	0.00%
White	73.68%
I prefer not to answer this question	0.00%
Other	10.53%

Q37 Comments Delete/Hide

What is your age?

Answered: 19 Skipped: 0

ANSWER CHOICES	RESPONSES
Under 18	0.00%
18 to 24	0.00%
25 to 34	5.26%
35 to 44	68.42%
45 to 54	26.32%
55 to 64	0.00%
65 to 74	0.00%
75 or older	0.00%

75 or older	0.00%	0
TOTAL		28

Q38

Customize Save as

Are you male or female?

Answered: 28 Skipped: 10

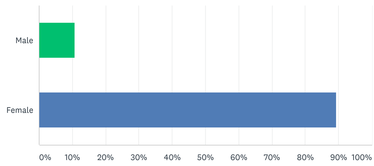

ANSWER CHOICES	RESPONSES	
Male	10.71%	3
Female	89.29%	25
TOTAL		28

Q39

Customize Save as

What is the highest level of school that you have completed?

Answered: 28 Skipped: 10

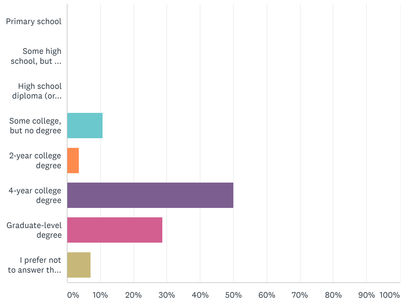

ANSWER CHOICES	RESPONSES	
Primary school	0.00%	0
Some high school, but no diploma	0.00%	0
High school diploma (or GED)	0.00%	0
Some college, but no degree	10.71%	3
2-year college degree	3.57%	1
4-year college degree	50.00%	14
Graduate-level degree	28.57%	8
I prefer not to answer this question	7.14%	2
TOTAL		28

Q40

Customize Save as

How are you related to the child?

Answered: 28 Skipped: 10

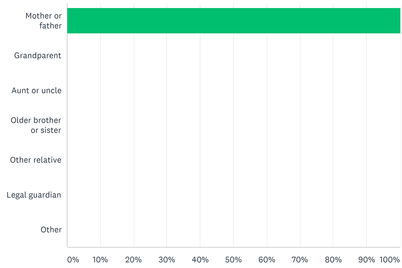

ANSWER CHOICES	RESPONSES	
Mother or father	100.00%	28
Grandparent	0.00%	0
Aunt or uncle	0.00%	0
Older brother or sister	0.00%	0
Other relative	0.00%	0
Legal guardian	0.00%	0
Other	0.00%	0
TOTAL		28

Q41

Customize Save as

Would you be willing to participate in our Patient Advisory Committee to provide us with feedback to continue to improve our practice? The committee meets about every 4-6 months, and you are welcome to participate in just one session, or all sessions. No long-term commitment is required. As the responses on this survey are anonymous, please contact us at (919) 881-9009 and leave a message for Dr. Nechyba with your contact information if you would like to participate. Thank you!

Answered: 15 Skipped: 23

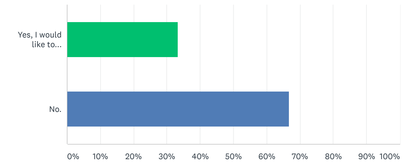

ANSWER CHOICES	RESPONSES	
Yes, I would like to participate in the Patient Advisory Committee. I will call the office and leave my contact information.	33.33%	5
No.	66.67%	10
TOTAL		15

Help
Feedback

otice • California Privacy Notice • Email Opt-In • Help • Cookies Notice • Cookies Preferences
Copyright © 1999-2021 SurveyMonkey